


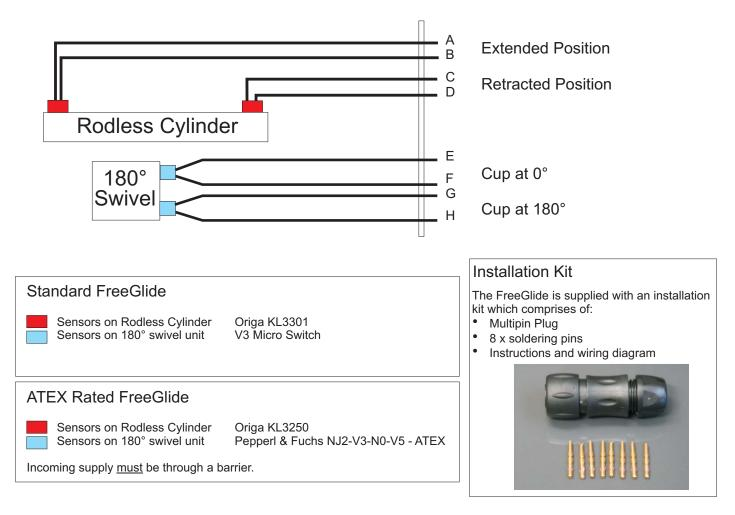


FreeGlide[®] Electrics



The FreeGlide[®] uses pneumatics to extend and retract the cup and to rotate it. Electrical sensors are used to monitor the position of the FreeGlide[®].


The electrical senors lead back to an 8 multiplug and socket.

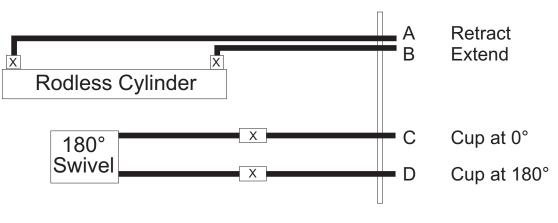






FreeGlide[®] Pneumatics





X = Inline speed controller

Tube Diameters				
FG-1000A FG-1500A FG-2000A FG-3000A	A 4mm 4mm 4mm 4mm	B 4mm 4mm 4mm 4mm	C 4mm 4mm 4mm 4mm	D 4mm 4mm 4mm 4mm

Incoming Air Supply 5 to 8 barg (75 to 115 psi) continuous



